## Case Study: Siddhartha

- **\* Essay Basics!** 
  - \* Main Argument (Thesis)
  - **\* Topic Sentences**
  - \* Commentary
  - **\* Quotation Integration**
  - \* Organization Beyond 5 Paragraphs

### Let's Talk: Main Argument A Good Thesis...

- \* **ANSWERS** the prompts
- \* Tells HOW it will answer the prompt
- \* Is one CONCISE thought
- **\* Is DEBATABLE**

### Let's Talk: Main Argument

Even though hiring employees as "walking billboards" may be misinterpreted as discrimination, businesses would be wise to use this effective and legal strategy.

- \* **ANSWERS** the prompts
- \* Tells HOW it will answer the prompt
- \* Is one CONCISE thought
- \* Is DEBATABLE

### Let's Talk: Main Argument

Even though hiring employees as "walking billboards" may be misinterpreted as discrimination, businesses would be wise to use this effective and legal strategy.

NOTICE THAT...

The whole essay should NOT be spent making an argument. MOST of the essay is spent on presenting the facts. A) It is effective. B) It is legal. C) It is not discriminatory

### Let's Talk: Topic Sentences

- \* Topic Sentences should introduce an argument, NOT a fact or a piece of data.
- \* Just like a thesis, a topic sentence should be clear, direct, and DEBATABLE.
- \* If I am writing a body paragraph about how hiring walking billboards is an effective hiring strategy...
  - \* Weak TS: "Companies like Abercrombie and Fitch Hire 'walking billboards'."
  - \* Stronger TS: "Companies like A&F hire good looking people as 'walking billboards' because it is an effective way to get people into their stores."

### Let's Talk: Commentary

- \* Alternate between evidence and commentary!
- \* DO go back and forth between lines of examples and analysis
- \* **Keep asking yourself: "Why is this important?"** after every example when doing analysis
- \* Two ways to insert analysis:

\* 1) Golden Lines style

\* <u>Quotation</u> > Summary > Context > Analysis

\* 2) "Quotation Sandwich" style

\* Context > <u>Quotation</u> > Analysis

\* 3) "Say Mean Matter" style (for "follow-up" evidence)

\* <u>Quotation</u> > Summary > Analysis

### Let's Talk: Quotation Integration

#### \*Do:

\* When the boy says, "This is a good place, Papa,"<sup>1</sup>his father is cooking dinner for them over a campfire. **Integrated!** 

### \*Do:


\* While his father is cooking dinner for them over a campfire, the boy says, "This is a good place, Papa." **Integrated!** 

#### \*Don't:

\* "This is a good place, Papa."<sup>1</sup> His father is cooking dinner for them over a campfire.
Plopped :(

# Let's Talk: Quotation Integration

- A prose quotation of five or more lines should be "blocked."
- The block quotation is singled-spaced and takes no quotation marks, but you should leave an extra line space immediately before and after.
   Indent the entire quotation .5" (the same as you would the start of a new paragraph).



Nam sed commodo nulla, et malesuada orci.<sup>2</sup> Duis blandit auctor risus, vitae fermentum orci viverra et. Phasellus bibendum risus id augue mattis venenatis. Vestibulum portitor, lacus at malesuada pulvinar, sem libero placerat lacus, malesuada gravida dui sem id leo. Duis volutpat risus est, vitae pulvinar quam iaculis eu. Maecenas sit amet leo id quam adipiscing lobortis. Quisque eleifend nisl sit amet congue adipiscing. Vivamus urna arcu, rhoncus in sollicitudin et, vestibulum ut diam. Cras viverra sit amet ipsum fringilla malesuada. Sed vehicula quis purus in

gravida. In-volutpat odio at metus condimentum,3 sed portitor ante pretium

In pellentesque viverra eros pulvinar tincidunt. Pellentesque habitant morbi tristique senectus et netus et malesuada fames ac turpis egestas. Donec elementum, odio non molestie imperdiet, eros leo scelerisque ipsum, nec auctor mauris matris vel nist. Pellentesque elementum tortor vitae metus pharetra sollicitudin. Curabitur sed odio in enim scelerisque ornare a non sem.<sup>4</sup>

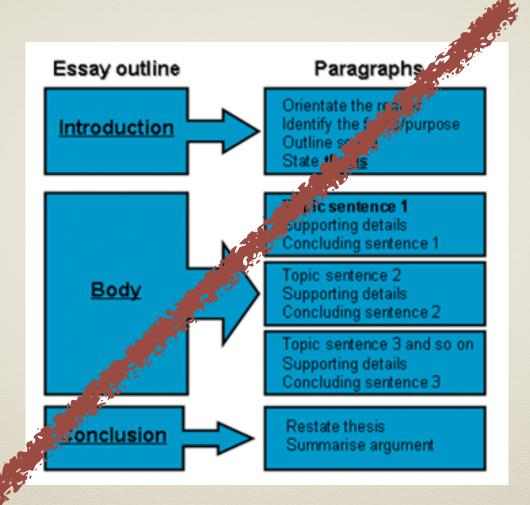
Nulla facilisi. Ut in lectus nec nunc saginis porta. Mauris at justo vel nulla fringilla placerat quis sed enim. Mauris interdum, eros ac tincidunt portitor, erat justo interdum enim, vitae vehicula mi ante nec nisi. Mauris tincidunt eros metus, eu posuere lorem tincidunt ut. Ut faucibus dignissim nisi, ut mollis neque dignissim a. Aenean neque magna, semper in turpis ut, mattis faucibus nisi. Lorem ipsum dolor sit amet, consectetur adipiscing elit. Nullam felis odio, portitor et mattis vel, vulputate sit amet eros. Mauris risus dui, tempor quis varius ac, congue quis arcu.

<sup>&</sup>lt;sup>3</sup> Vivenus une arcu, rhoncus in sollicitudin ot, vestibulum ut diem <sup>3</sup> Annean neque magne, somper in turpia ut, matis faudius neis Lorem ipsum delor sit errot, consectetur adipisating dit. Nullem fela adio, portitor et matis vel, vulputate sit errot ores. Mauris risus dui, tompor quis verius as, conque quis ercu. Nulle curus felis in nel vestibulum pellenteraque.

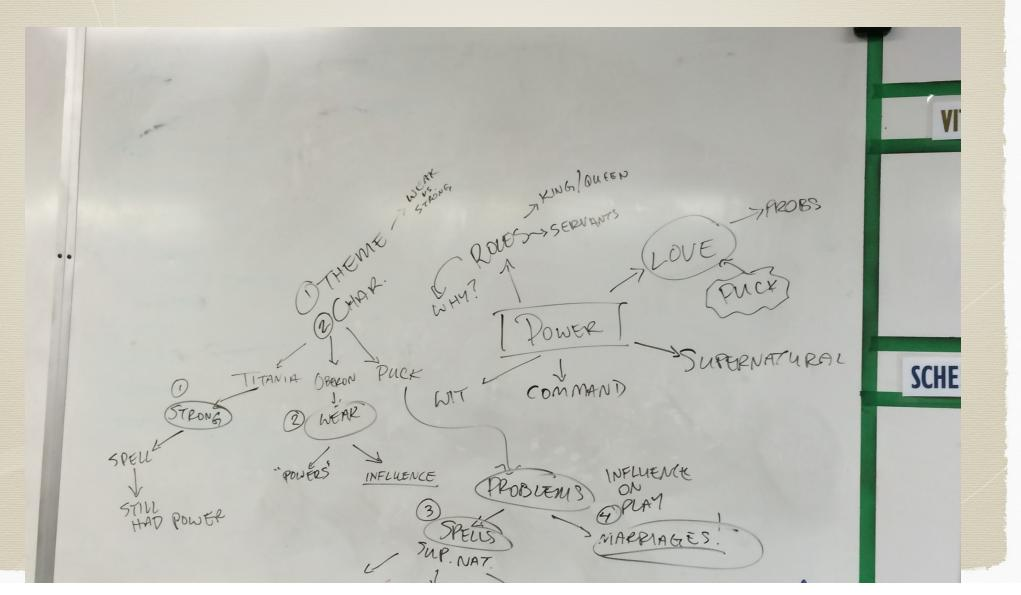
- Introductions can be a good place to start to include the relevant background information
  - \* Hook >
  - \* Transition >
  - \* ID the text >
  - \* Main Argument (ie: thesis)

\* **Conclusions** are a chance to...

- Present a new,
   relevant idea
- \* **Restate the thesis** in a new way
- Discuss any
   additional
   commentary you
   could not find a
   place for in the essay



- \* When you think about organizing your essay, think about not only explaining your stance, but also putting information into context:
- \* Think about: Should this body paragraph:
  - \* Explain background info
  - \* **BUILD a case**; don't use a "listing" style
  - \* Fully expand on a part of the thesis
  - \* Use a counter-argument



#### A More Sophisticated Outline

- Thesis: "Boys go to Jupiter to get more stupider; girls go to Mars to get more candy bars."
- 1. Thesis
- 2. History of juvenile space travel
- 3. Lack of gender studies in review of literature
- 4. Boys' increased stupidity, post-Jupiter
  - 1. Evidence #1
  - 2. Evidence #2
- 5. Girls' increased candy from Mars
  - 1. Evidence #1
  - 2. Evidence #2
- 6. Implications for gender relations on Earth
- 7. Conclusion