
# Happy Thursday!

Grab your journal, please!

# I know, it seems like you might not make it without Stoll...



Get ready to listen to an interview from our author, Luis J. Rodriguez

**P2/4 TAs:** Sam Jussen Cheyenne Mickley

But I'm pretty sure you'll survive.

**P10/12 TAs:** Madison Chipley Jonathan Kidd

#### Announcements

- Spirit Week!
  - Thurs: Decades Day!
  - Fri: Halloween Costumes!

#### Fright Night Out!

- Thursday, 6:30pm 8:30pm
- \$6 entrance package
- Blood Drive Nov. 3rd!
  - Sign up with Shofani Taylor G.!
  - Must be 17 and over 110 lbs.

- Da Vinci Schools College Fair - Nov. 9th!
  - DVScience: 5:30pm-7:30pm
  - Reps from so many colleges! Mostly out of state colleges
- NHS Canned Food Drive!
  - Until Nov. 20th
  - Drop off cans in the office
  - 5 cans = 1 service hour

#### Interview with Los Angeles poet laureate... Luis J. Rodriguez


- As you listen to the interview, answer the following questions:
- 1. Why was Rodriguez chosen for this important role in the city of Los Angeles?
- 2. What are some things that we might hear about in the novel that he mentions in this interview?
- 3. What is Luis's perspective on being poet laureate of Los Angeles? What will he do?



Listen for 8 minutes Write for 2 minutes Discuss for 5 minutes

## Always Running: Ch. 1 - Q & A

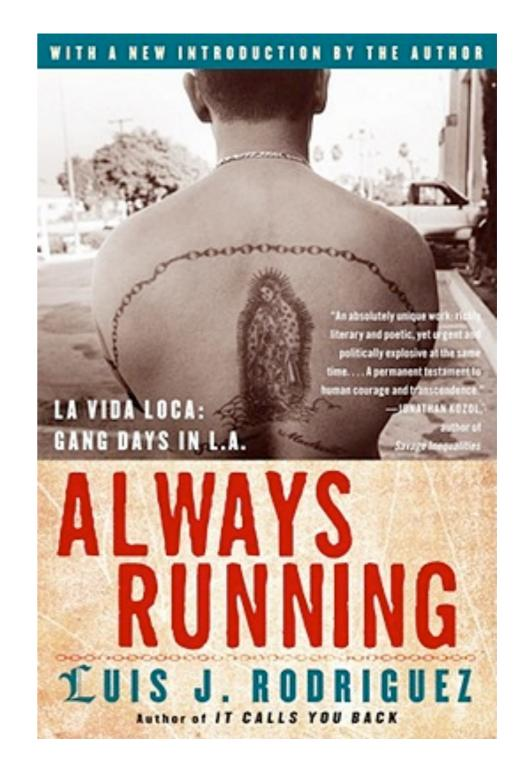
Take 5 minutes to answer these questions on your own.



If students are still working after 5 minutes, offer 2 more minutes

## Always Running: Ch. 1 - Q & A

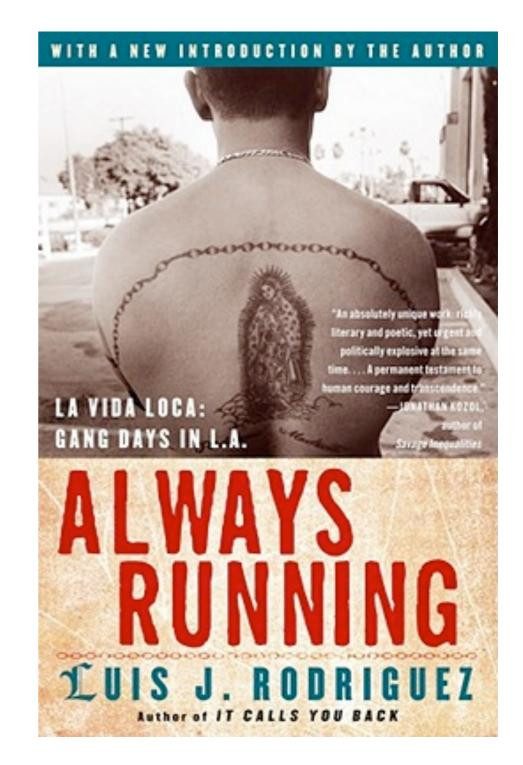
Take 5 minutes to share your answers with your group. See if you can agree on all answers.



## Always Running: Ch. 1 - Q & A

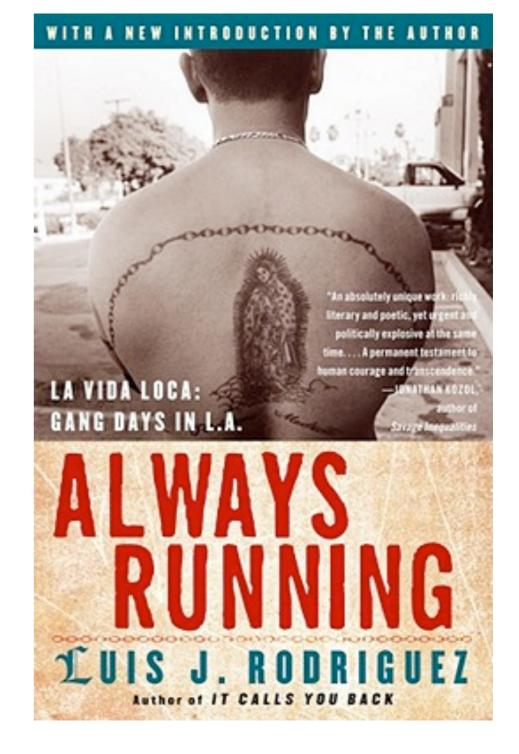
#### **Correct answers!**

Take 2 minutes to reflect with your group about the results of the answers you chose; correct any answers that were incorrect.

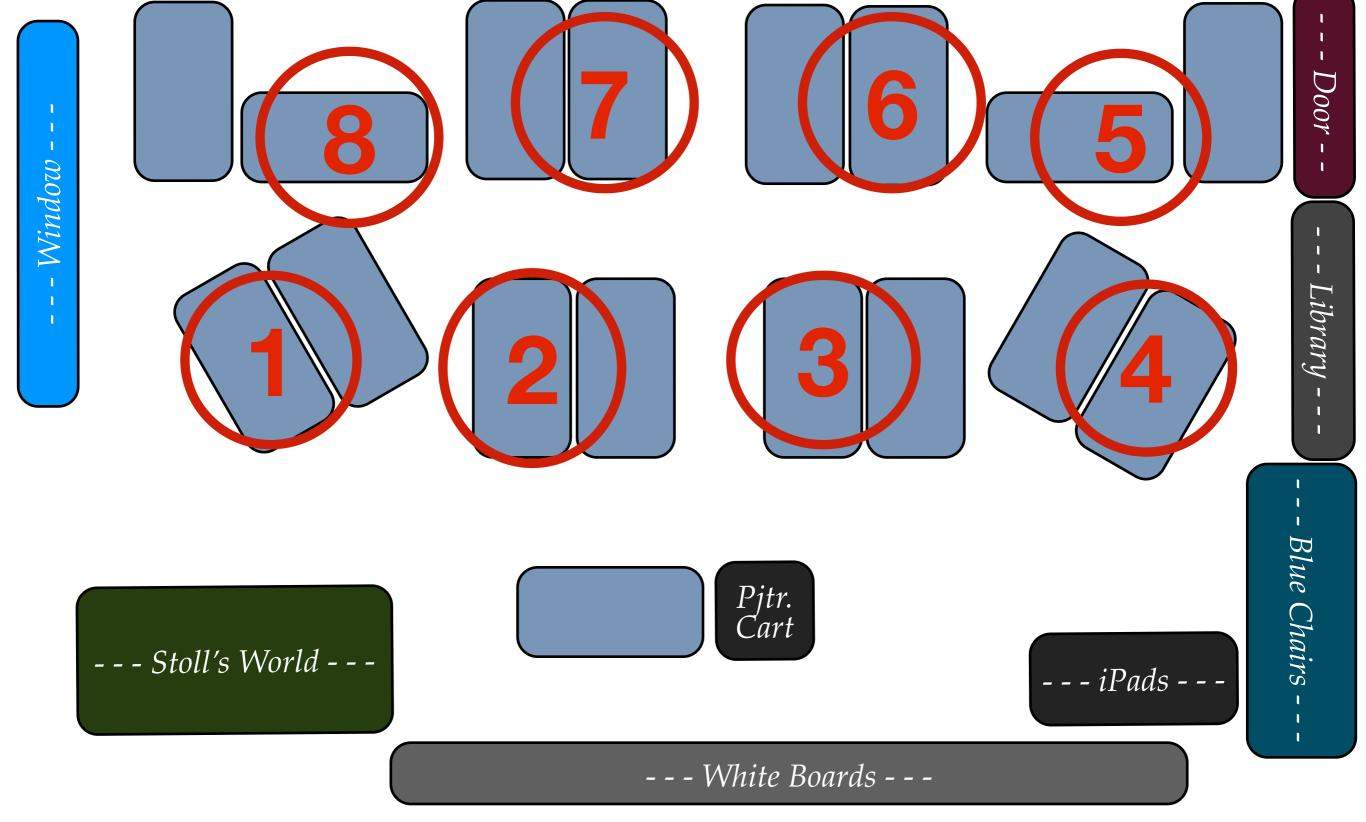




- In small groups, you will receive a chunk of Chapter 2.
- As a group, you will read and take notes on your section of Chapter 2. (Please do not write on blue copy!)
- Then, select a "Golden Line" from that section and write that line on the board.
- Have each person in your group give one of the following:
  - The Line Summary
  - Context Analysis



Count off students before going on to next slide



When you receive your number, sit with your group.
1) Read 2) Choose a Line 3) Write it
4) Share out: Line, Context, Summary, Analysis (one per person)

## Always Running: Ch. 2 - Q & A:

Each person will share one of the following:
The Line - Summary
Context - Analysis

### 5)

6)

3)

2)

1)

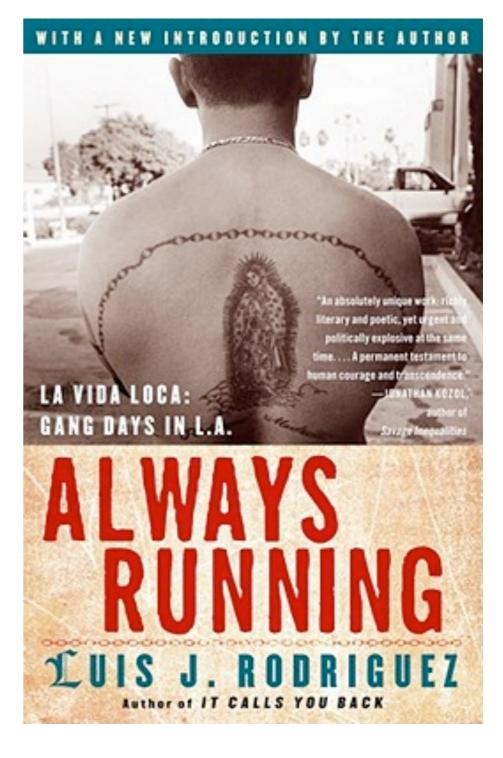
4)

8)

7)

# Chapter 3 of: *Always Running*

#### **Read for Friday!**



Count off students before going on to next slide